

# **BREAKER MODEL**

# 155 TN

## **OUR PERFORMANCE LINE**

## **Piston Design**

It has a perfect piston design and with its higher impact frequency, it is suitable for vertical and horizontal operations.

#### **Membrane and Accumulator**

With its highly resilient accumulator and membrane, our breakers impact with the same energy on every single stroke, thus providing maximum efficiency even when working on the hardest materials.

## **MORE DURABLE**

## **C-Type Chassis**

Its outer design is completely different and is supported with wearing-resistant Hardox® plates. C-type housing provides maximum durability even in the toughest conditions.

## **Wearing Plates**

Our breakers have longer lifetimes thanks to their highly resilient tall type wearing plates which were specially designed for the toughest operating conditions.

#### **Dual Retainers**

Dual retainer design makes sure that the tool impacts with more balance.

# **MORE RELIABLE**

#### Tie-rods

Our tie-rods are suitable for the harsh conditions of the tunnel environment and they make long and uninterrupted operation possible.

## **Minimum Vibration**

Minimum vibration and maximum performance with our excellent impact absorbant vibration buffers and polyurethane-covered tie-rods.

## **Hydraulic Cushioning**

If the breaker blank-fires during operation, thanks to our hydraulic cushioning feature the piston won't hit the cylinder, therefore prolonging the lifetimes of the components.













# **TECHNICAL INFORMATION**

### 155 TN

Operating weight (a) kg	1650	
Oil Flow I/min	100~150	
Impact Rate (b) bpm	360~550	
Operating Pressure (c) bar	135~140	
Input power (d) kW	22.5~35	
Relief Pressure bar	200	
Back Pressure Max. bar	8	
Tool Diameter mm	125	
Noise Level (e) LWA (dB)	130	
Carrier Weight (f) t	18~25	

(a) It includes the approximate weight of the breaker, bracket, standard tool and hose weights.

(b) Actual impact frequency depends on the oil flow, oil viscosity, temperature and the material to be broken.

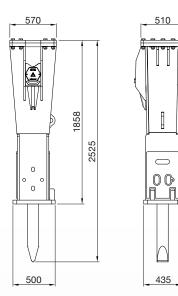
(c) Actual pressure depends on the oil flow, oil viscosity, temperature, material to

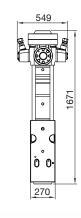
be broken and the return pressure.

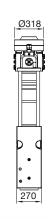
(d) Input power directly effects fuel consumption. Low input power (kW) requirement means low fuel consumption.

(e) Guaranteed sound power testing results according to directive 2000/14/EC (Guaranteed dB(A)=Measured Value +3 dB).

(f) If the carrier machine is out of the optimum range, ask the carrier machine manufacturer for allowed attachment weight.







## **TOOL PROPERTIES**

	Pyramid	Moil	Chisel	Blunt
Operating Principle				
Key Properties	Breaking in four directions General demolition	Breaking in all directions Suitable for general use	Breaking in two directions Suitable for general purpose by demolition	Good energy transfer Demolition – Impact breaking

## **SPECIAL TOOLS**





















